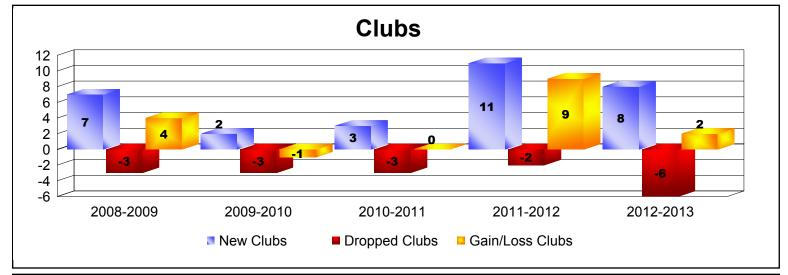
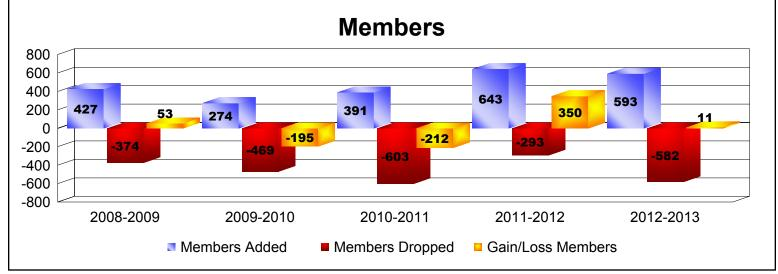
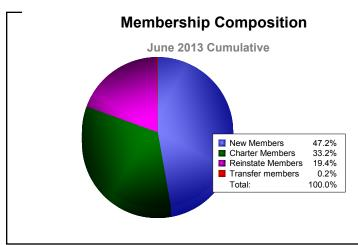
District B 3

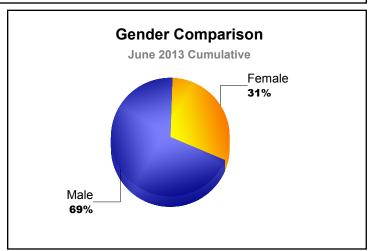
As of June 2013 Cumulative

Year	New Clubs	Dropped Clubs	Gain/ Loss Clubs	New Members	Charter Members	Reinstate Members	Transfer Members	Total Member Added	Total Members Dropped	Gain/ Loss Members
2008-2009	7	-3	4	218	196	11	2	427	-374	53
2009-2010	2	-3	-1	200	52	20	2	274	-469	-195
2010-2011	3	-3	0	178	76	137	0	391	-603	-212
2011-2012	11	-2	9	221	275	145	2	643	-293	350
2012-2013	8	-6	2	280	197	115	1	593	-582	11
Average	6	-3	3	219	159	86	1	466	-464	1









MBR0065 Page 1 of 1 9/12/2013 11:21:32AM